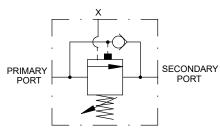
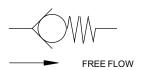
CONTINUATION OF PRESSURE CONTROL VALVES.



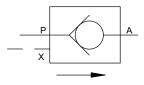
OVERCENTRE VALVE OR BRAKING VALVE. PORT X = REMOTE PILOT SIGNAL PORT.



CHECK VALVE.



CHECK VALVE - SPRING DENOTES A SOME PREDETERMINED PRESSURE.

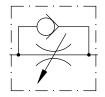


FREE FLOW

PILOT OPERATED CHECK VALVE. (OR PILOT OPERATED NON RETURN VALVE)

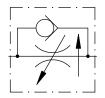


FLOW CONTROL VALVE

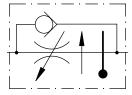


FLOW CONTROL VALVE





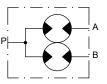
PRESSURE COMPENSATED FLOW CONTROL VALVE.



PRESSURE AND TEMPERATURE COMPENSATED FLOW CONTROL VALVE.



FLOW DIVIDER. FLOW DIVISION BASED ON FIXED RATIO AND DEPENDING ON LOAD.



ROTARY FLOW DIVIDER



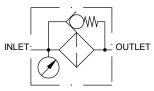


MOTOR - FIXED **BI-DIRECTION**



MOTOR - VARIABLE BI-DIRECTION





FILTER WITH BY-PASS VALVE AND CLOGGING INDICATOR









PRESSURE GAUGE







THERMOMETER



FLOWMETER



PRESSURE SWITCH



ELECTRIC MOTOR



GAS FILLED

ACCUMULATOR

DRIVE UNIT - EXCEPT FOR AN ELECTRIC MOTOR



LINE BELOW FLUID LEVEL IN TANK

FLEXIBLE LINE, EXAMPLE - HOSE





Copyright: GarnettCross.com

SYMBOLS. 4